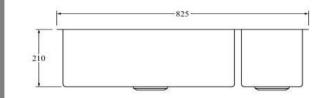
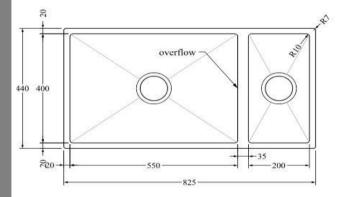
Aspen PVD 550/200mm Dual Kitchen Sink

ASDBBB Aspen PVD 550/200mm Dual Kitchen Sink Brushed Brass

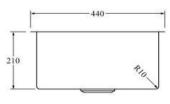
Dual kitchen sink insert in a brushed brass finish Waste and overflow included 550/200w x 400h x 210d (mm)

Note: The dual kitchen sinks can only be installed via undermount installation and can be reversed left or right









CARE AND USE

Aspen Sinks & Accessories

All finishes are smooth, abrasion resistant, corrosion resistant, fade-proof and easy to clean. All finishes are super hard wearing surfaces that won't chip, peel or tarnish with normal use. All surfaces should be regularly wiped clean with non scouring, neutral wash solutions.

LIMITED PRODUCT WARRANTIES

To be read in conjunction with and subject to all terms and conditions contained in the Waterware 'Producer Statement' available on-line (http://www.waterware.co.nz/media-downloads) From date of purchase, Waterware Services warrants products from the following categories to be free from manufacturing defect subject to exclusions (if applicable):

Category	Domestic Installations	Commercial Installations	Exclusions	Wels
Aspen Sinks	2 years parts/labour + 8	1 year parts and labour + 1	None	Not required
	years parts only	year parts only		

waterware.co.nz info@waterware.co.nz 0800 WATERWARE

