GTSTS3000BM

Smartec Sensor Electronic Single Temperature Wall Mounted Sensor Kit



Technical Specification

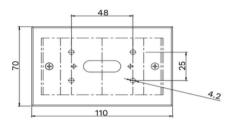
Material: Brass, plastic solenoid valve Run time: 15 seconds wave on/wave off

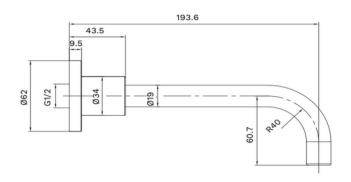
Inlet: 15mm Male (G1/2") Outlet: 15mm aerator

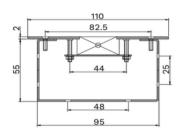
Working Pressures: 50kPa - 500kPa Rec. Working Pressure: 350kPa Working Temperatures: 5°C - 50°C Valve: 6 Volts solenoid (15mm connection)

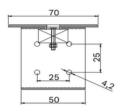
Finish: Chrome-plated











Warranty

Download the latest warranty statement

Features

WELS 6 Star 6L/min

Hygiene flush included to assist with infection control and reduce risk with Legionella growth

Different spout options available

Run time, sensitivity and hygiene flush is programmable by remote control

Supplied with inlet strainer and flow controller

Digital technology in sensor

IP rated control box enclosure houses the solenoid valve and waterproof connections

Battery or Mains only option also available (Can be changed after installation)

Simple installation

Recommended for all projects

